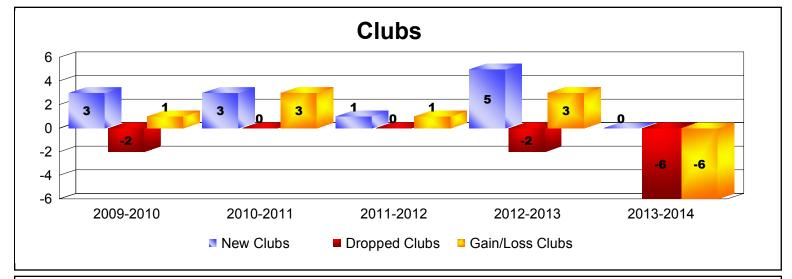
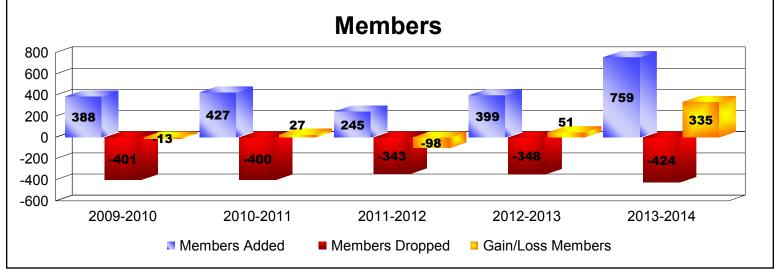
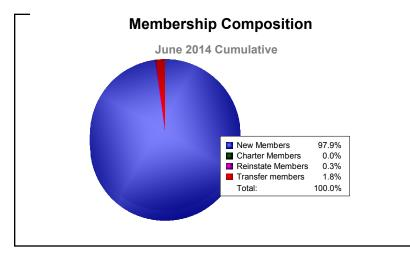
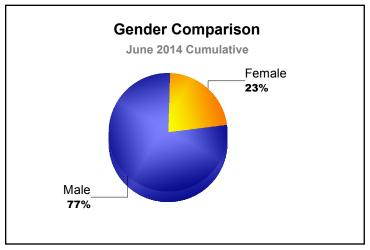
District 333 C
As of June 2014 Cumulative

Year	New Clubs	Dropped Clubs	Gain/ Loss Clubs	New Members	Charter Members	Reinstate Members	Transfer Members	Total Member Added	Total Members Dropped	Gain/ Loss Members
2009-2010	3	-2	1	310	65	4	9	388	-401	-13
2010-2011	3	0	3	334	87	2	4	427	-400	27
2011-2012	1	0	1	213	24	4	4	245	-343	-98
2012-2013	5	-2	3	281	107	0	11	399	-348	51
2013-2014	0	-6	-6	743	0	2	14	759	-424	335
Average	2	-2	0	376	57	2	8	444	-383	60









MBR0065 Page 1 of 1 9/2/2014 12:30:41PM